

## **Service unit**

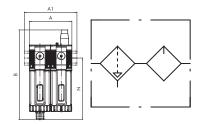
Filter + lubricator, »SYNTESI« series

### PLUS

Art. No. 145401

Type No. 5612F20L102





Exemplary illustration

Two-part service units consisting of filter and lubricator of the »SYNTESI« series. For all information on the relevant properties, please refer to the data sheets of the individual components.

#### **Technical data**

Series	Syntesi
Size	1
Max. input pressure	15 bar
Temperature range	-10 to 50 °C
Input	G 1/4
Output	G 1/4
Front and back port thread	G 1/8
Flow rate measurement 1	$P_2 = 6.3$ bar and pressure drop $\Delta_p = 0.5$ bar
Flow rate 1	860 NI/min
Flow rate measurement 2	$P_2 = 6.3$ bar and pressure drop $\Delta_p = 1$ bar
Flow rate 2	1450 NI/min
Filter rating	20 μm
Condensate drain	RMSA semi-automatic
Output air purity class according to ISo 8573-1	O <sub>4.7</sub>
Medium	Compressed air or other neutral gases
Housing	Technopolymer
Sealant	NBR
Bowl	Technopolymer
Sight dome	Brass
A	84.0 mm
A1	- mm
В	117.5 mm
N	122.2 mm



#### **Commercial data**

Customs tariff number	84248970
Country of origin	IT
eCl@ss 5.1.4	27292890
eCl@ss 9.0	27292890
UNSPSC_Code_v190501	27131607
UNSPSC_CodeDesc_v190501	Pneumatic lubricators



C1

# FIL + LUB SUNTESI.



For full details and list of components refer to the sections about filter and lubricator.



TECHNICAL DATA	FIL + LUB SY1			FIL + LUB SY2				
Threaded port		1/8"	1/4"	3/8"	3/8″	1/2"	3/4"	1"
Degree of filtration	μm		5 (y	rellow) - output	air purity class	ISO8573-1: 3.7.		
						ISO8573-1: 4.7.		
						ISO8573-1: 5.7.		
Max. inlet pressure	bar		15		[	13		
	MPa		1.5			1.3		
	psi		217			18		
Flow rate at 6.3 bar (0.63 MPa; 91 psi) $\Delta P$ 0.5 bar (0.05 MPa; 7 psi			860			290		
у година и по так (того и и и и и и и и и и и и и и и и и и	scfm		30			102		
Flow rate at 6.3 bar (0.63 MPa; 91 psi) ΔP 1 bar (0.1 MPa; 14 psi)			1450			440		
100 1 alo al cio sal (cio mi a, 7 1 ps), 21 1 sal (ci. mi a, 14 ps),	scfm		51			15		
Min/max temperature at 10 bar; 1 MPa; 145 psi	°C		From -10 to +50				0 to +50	
Weight	g	349	344	355	840	813	809	797
Fluid	9	547	544		ed air or other i		007	///
Mounting position			Vertical	Compress		Verti	cal	
Additional air take-off, for pressure gauges or fittings		1	/8", front and rear			1/4", front		
Additional air take-off flow rate at 6.3 bar	NI/min		500 - 450					
(0.63 MPa; 91 psi) $\Delta$ P 1 bar (0.1 MPa; 14 psi)	scfm		18 - 16			1500 - 53 -		
			30					
Filter bowl capacity (condensate)	cm <sup>3</sup>					7(		
Quantity of filled oil	cm <sup>3</sup>	D. I	60			13		
Condensate drain		RMSA: drain with manual condensate discharge and automatic discharge at z				rge at zero pr	essure	
		RA: automatic drain with condensate discharge, independent of pressure and flow rate.						
		Version conveys the draining by inserting the pipe having internal diameter 6 mm in the						
		SAC: automat	SAC: automatic drain with condensate discharge. Operates by pressure drop – requires variable					
		Note: the maximum input pressure for the RA version must not exceed 10					exceed 10 ba	r
Recommended oils		ISO and UNI FD22						
		(Energol HPL; Spinesso; Mobil DTE; Tellus oil)						
Wall fixing screws			No. 2 M4 screws			No. 2 M5	screws	

L + LUB Syntesi

**C1**.53

DIMENSIONS				
			SIZE 1	SIZE 2
A1		H (threaded port)	1/8" 1/4" 3/8"	3/8" 1/2" 3/4" 1"
Α		A	84	121
C		A1	86	156 156
E - C		B RMSA	117.5	208
		RA/SAC	121.5	212
		С	44	61
		CH	-	-   -   32   36
	ш	D	51.5	70.5
		E	75.3	108
	i i	F	25.8	38.2
		G	Hole for M4 screws	Hole for M5 screws
© ≤ 3/		1	16	22.5
\( \bigs \) CH/       \( \bigs \)		M RMSA		178
	z o	RA/SAC		182
		N RMSA		139.8
		RA/SAC		143.8
<u> </u>		O RMSA		245
		RA/SAC		249
		Q (no. 2 additional	1/8″	1/4″
		air takes-off)		

UNITS

**KEY TO CODES** 

FIL + LUB Syntesi®

56 SYNTESI	1 SIZE	1 Threaded input Connection	F ELEMENT	10 DEGREE OF FILTRATION AND TYPE OF CONDENSATE DRAIN	L ELEMENT	10 OIL FILLING	1 THREADED OUTPUT CONNECTION
56 Syntesi 5X Syntesi anti-corrosion	1 Size 1 2 Size 2	1 1/8" port 2 1/4" port 3 3/8" port 3 3/8" port 4 1/2" port 5 3/4" port 6 1" port	F Filter	10 5 μm, RMSA 20 20 μm, RMSA 30 50 μm, RMSA 40 5 μm, RA 50 20 μm, RA 60 50 μm, RA 11 5 μm, SAC 21 20 μm, SAC 31 50 μm, SAC	L Lubricator	10 Manual filling from the top	1 1/8" port 2 1/4" port 3 3/8" port 3 3/8" port 4 1/2" port 5 3/4" port 6 1" port

RMSA: drain with manual condensate discharge and automatic discharge at zero pressure.

RA: automatic drain with condensate discharge, independent of pressure and flow rate. Version conveys the draining by inserting the pipe having internal diameter 6 mm in the lower port.

SAC: automatic drain with condensate discharge. Operates by pressure drop – requires variable air take-offs.

N.B. Besides the below mentioned codes, you can order elements composed at your will according to the key to codes.									
Code	Description	Code	Description	NOTE					
FIL + LUB Synt	esi <sub>®</sub> SY1	FIL + LUB Synte	si⊚ SY2	Anti-corrosion	version				
5611F20L101	FIL+LUB SY1 1/8 20 RMSA	5623F20L103	FIL+LUB SY2 3/8 20 RMSA	5X					
5611F50L101	FIL+LUB SY1 1/8 20 RA	5623F50L103	FIL+LUB SY2 3/8 20 RA	Example					
				5X11F50L101	FIL+LUB SY1 1/8 20 RA anti-corrosion				
5612F20L102	FIL+LUB SY1 1/4 20 RMSA	5624F20L104	FIL+LUB SY2 1/2 20 RMSA						
5612F50L102	FIL+LUB SY1 1/4 20 RA	5624F50L104	FIL+LUB SY2 1/2 20 RA						
5613F20L103	FIL+LUB SY1 3/8 20 RMSA	5625F20L105	FIL+LUB SY2 3/4 20 RMSA						
5613F50L103	FIL+LUB SY1 3/8 20 RA	5625F50L105	FIL+LUB SY2 3/4 20 RA						
		5626F20L106	FIL+LUB SY2 1 20 RMSA						
		5626F50L106	FIL+LUB SY2 1 20 RA						



#### CI

# GENERAL TECHNICAL DATA SUNTESI.

Syntesie is an important milestone achieved by Metal Work, the result of thirty years' experience producing air-treatment units. It has been studied in minute detail to obtain the best possible performance in a reduced space and with limited weight. The capacity is much higher than that of other units of the same size.

This modular unit features a very simple yet effective system that requires no brackets, stay bolts or yoke for assembling the elements. The basic version of Syntesi® incorporates numerous functions that are not provided or are only optional with traditional units. Examples are padlockable knobs, additional pneumatic ports on the front and back, flow options from left to right or vice versa, regulators with compensation system - which are accurate even when the upstream pressure changes, with rapid downstream pressure relief - full indelible marking, automatic condensate drain even in size 1, and 360° visual inspection of oil and condensate levels. The basic materials, technopolymer and nickel-plated brass have excellent corrosion resistance. An anti-corrosion version

is available with stainless steel components (screws, plates) or Geomet®-



ľ	7	١.
ľ	É	ï
į		9
þ	7	4

GENERAL TECHNICAL DATA Syntesi®

TECHNICAL DATA			SIZE 1			SIZ	ZE 2	
Threaded port		1/8″	1/4"	3/8"	3/8"	1/2"	3/4"	1"
Max. input pressure	bar		15			1	13	,
	MPa		1.5			1	.3	
	psi		217			1	88	
Flow rate	.			See catal	ogue of the various	elements		
Min/max temperature at 10 bar; 1 MPa; 145 psi	°C		from -10 to +50				0 to +50	
Padlockable knob		Tİ	ne knobs of the re	gulators, filter regul			can all be padlo	cked
Fluid					ssed air or other in			
Mounting position					ogue of the various			
Direction of flow					ons right to left or v			
Additional air take-off, for pressure gauges or fittings		1/8", fro	ont and rear, on a			1/4", front and r		es
Wall fixing screws			No. 2 M4 screw	-			15 screws	
Certification for potentially explosive atmosphere				(Ex) II 3G Ex h I	IIC T5 Gc -10°C <	Ta < 50°C		
according to Atex 2014/34/EU rule				₩ II 3D Ex h I	IIC T100 °C Dc			

#### ANTI-CORROSION VERSION

reated ones (regulator springs).

Differences compared to the standard version:

- stainless steel screws
- stainless steel plate for R, FR, V3V knobs
- Geomet®-treated regulator spring and filter-regulator

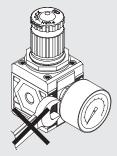
C1.4

**RIEGLER** 

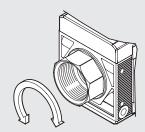
#### **FIXING TO FRONT PORTS**

#### **ROTARY BUSHINGS**

#### LASER MARKING







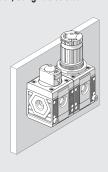


The following is marked indelibly on the body:
- Metal Work trademark

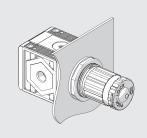
- Code
- Maximum pressure and temperature Degree of filtration or pressure range, where relevant
- Week and year of manufacture
- Atex categoryMade in Italy

#### **MOUNTING OPTIONS**

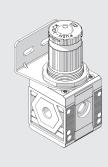
#### On the wall, using two screws



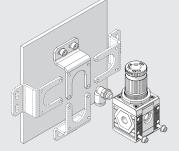
#### On a panel



#### Using knob bracket

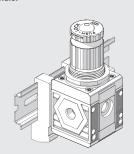


#### Using a bracket



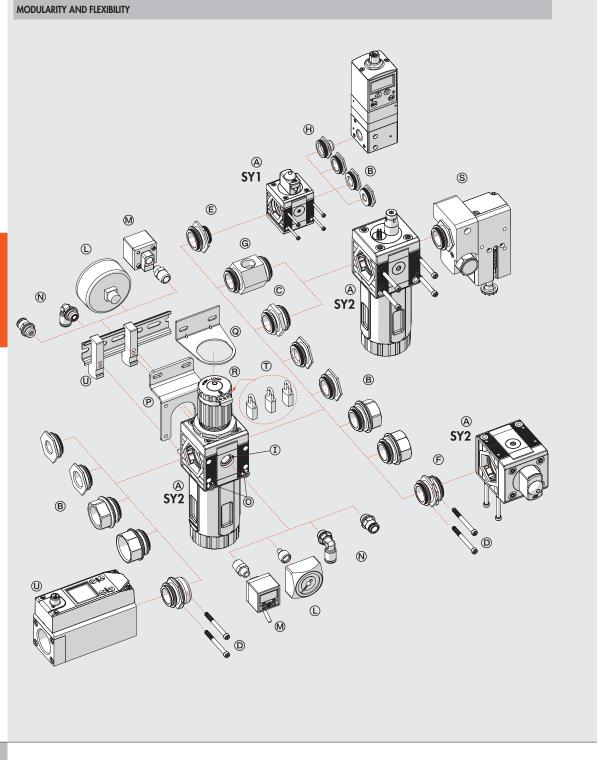
The bracket can be secured in any position, and the fittings can be mounted on the pressure gauge air intake at the back of the unit.

#### On a DIN EN50022 bar with the apposite adaptator



Page 6 of 10

GENERAL TECHNICAL DATA Syntesi®



C1 A





The various elements of Syntesie (a) can be connected to the air feed and delivery circuit using pneumatic nickel brass or passivated aluminium ports (B) and can be fixed together using nipples ©.

The nipples and ports are easy to remove by unscrewing the two front screws <sup>®</sup>. This solution has numerous advantages:

- Reduced overall dimensions.
- Free composition of multiple elements, without the need for brackets, stay bolts or yoke.
- The threads for the fittings are metallic, allowing high tightening torques, also for tapered threads.

   Maximum flexibility: a unit can be transformed at any time by adding an element or replacing a port with another one, e.g. 1/4" instead of 1/8".

- The air intake port can be the same or different from the outlet port, as desired. Standard Syntesi⊕ ports are: 1/8", 1/4", 3/8" for size 1; 3/8", 1/2", 3/4", 1" for size 2.

It may be necessary to use a vice to insert the bushes into size 2.

The nipples have different functions:

- Nipple © joins two elements of the same size together.
- Size adaptor © can be used to connect an element in the Syntesi® 2 series with one in the Syntesi® 1 series.
- The 90° adaptor (E) can be used to connect two 90° angled elements. For example, it can help directing the regulator knob or the control knob of a sectioning valve towards the user.
- The two-way air intake @ is a simple and cost-effective system which, besides connecting two elements together, has 2 opposing threaded air intakes.

- The adaptor for Regtronic ® can be used to fix the Regtronic 1/4" proportional valve to a Syntesi® size 1 element.

Additional ports ©. On the front and back of ALL Syntesi® elements there is a port (1/8" for size 1, 1/4" for size 2) that can be used for pressure gauges ©, pressure switches @ or, given the high flow rate, as additional air take-off @. These ports are downstream of the element, so, for example, a regulator port can supply air at a set pressure or a filter port can supply filtered air (not valid for activated carbon filter and depurator).

Wall fixing. Only two through screws @ are needed. No bulky brackets or additional flanges are required. The bracket @ can be used to separate

the unit from the fixing wall, e.g. to mount a fitting to the rear port.

Fixing on a DIN EN50022 bar. Can be done using the bracket kit ①.

Regulator fixing bracket ②. Regulators and filter-regulators can also be fixed using a steel bracket ③ that embraces the bell.

Padlockable knob ®. The knobs of regulators, filter-regulator and sectioning valves can all be padlocked. The steel plate is included in the supply. You can insert up to two 3 mm diameter padlocks ® on size 1 and three padlocks on size 2. As an alternative, the sectioning valve can have a steel plate suitable for a single 6 mm diameter padlock.

Safety valve (S). The unit can incorporate a series 70 SAFE AIR® safety valve.

Flowmeter series FLUX 1-2 (1). The unit can incorporate a series FLUX 1 or FLUX 2 flow meter.



UNITS

Syntesi® KEY TO CODES

# SUNTESI: KEY TO CODES

KEY TO CODES S	SINGLE ELEMEN	NT			
56	1	1	F	10	1
SYNTESI	SIZE	THREADED INPUT CONNECTION	ELEMENT	TYPE	THREADED OUTPUT CONNECTION
56 Syntesi 5X Syntesi anti-corrosion	1 Size 1 2 Size 2	O Without bushing 1 1/8" port 2 1/4" port 3 3/8" port O Without bushing 3 3/8" port 4 1/2" port 5 3/4" port 6 1" port	F Filter D Depurator C Active carbon filter R Pressure regulator B Filter-regulator L Lubricator ● V Shur off valve A A Progressive starter A S Pressure switches P Air take-off	Varies from element to element	O Without bushing 1 1/8" port 2 1/4" port 3 3/8" port O Without bushing 3 3/8" port 4 1/2" port 5 3/4" port 6 1" port

- The anti-corrosion version of this element is only available with manual actuation.
   Not available in the anti-corrosion version.

56	1	1	٧	10	В	24	L	10	1
SYNTESI	SIZE	THREADED INPUT CONNECTION	ELEMENT 1	TYPE	ELEMENT 2	TYPE	ELEMENT 3	TYPE	THREADED OUTPUT CONNECTIO
Syntesi (Syntesi anti-corrosion	1 Size 1 2 Size 2	1 1/8" port 2 1/4" port 3 3/8" port 3 3/8" port 4 1/2" port 5 3/4" port 6 1" port	F Filter D Depurator C Active carbon filter R Pressure regulator B Filter- regulator L Lubricator ● V Shut off valve A Progressive starter A S Pressure switches P Air Take-off	Varies from element to element	F Filter D Depurator C Active carbon filter R Pressure regulator B Filter- regulator L lubricator ● V Shut off valve ▲ A Progressive starter A S Pressure switches P Air Take-off	Varies from element to element	F Filter D Depurator C Active carbon filter R Pressure regulator B Filter- regulator L Lubricator ● V Shut off valve ▲ A Progressive starter A S Pressure switches P Air Take-of	Varies from element to element	1 1/8" por 2 1/4" por 3 3/8" por 4 1/2" por 5 3/4" por 6 1" port

- $\blacktriangle$   $\:$  Not available in the anti-corrosion version.



#### **Accessories**

	Art. No.	Type No.	
Bowl, size 1, RA fully automated	145612	9210101	
Bowl, size 1, SAC fully automated	145613	9210102	
Filter element, size 1, 5 µm	145619	9210150	
Filter element, size 1, 50 µm	145621	9210152	
Mounting bracket, size 1, standard and anti-corr.	145658	9200716X	
Adapter for DIN rail, size 1 and size 2	145660	9200718X	
Connecting nipple kit, size 1	144695	9210000	
Connecting element 90°,, size 1	145502	9210009	
Size adapter, size 1 - size 2, incl. 4 screws	145504	9210006	
Assembly key for bowl size 1, »bit«	145505	9170601	
Fastening screw, size 1	145507	9210030	

## **Spareparts**

	Art. No.	Type No.	
Bowl, size 1, RMSA semi-automated	145611	9210100	
Bowl for lubricator, size 1, PA12	145617	9210110	
Filter element, size 1, 20 µm	145620	9210151	
Lubricator dome (drip cap), s1, w. oil filling cap	145629	9210180	
Oil filling cap, size 1	145631	9210181	
Threaded port bushing, size 1, G 1/4,	144689	9210002	