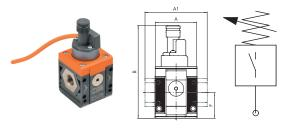


Pressure switch

»SYNTESI« series

PLUS

Art. No. 144949 Type No. 5613S103



Exemplary illustration

Syntesi pressure switches feature a high degree of miniaturisation and a modern attractive design. As modular components in the Syntesi range, they can be installed either facing up or down.

They come ready assembled with a 2 metre cable or an M8 connector with a 300 mm cable.

The contact is the switching type, which means it can be used as a normally open or normally closed contact.

It can be regulated via a knurled push-lock handle.

On the front and back there is a port (G 1/8 for size 1 and G 1/4 for size 2) that can be used with pressure gauges, pressure switches or as an additional air outlet.

Series	Syntesi
Size	1
Function	Changeover
Max. input pressure	15 bar
Adjustment range	0.5 - 10 bar
Temperature range	-10 to 50 °C
Input	G 3/8
Output	G 3/8
Electrical connection	2m cable
Protection IP	IP65
Voltage max.	250 V
Max. load	2 A
Hysteresis min. (not adjustable)	0.4 bar
Hysteresis max. (not adjustable)	0.8 bar
Medium	Compressed air or other neutral gases
Housing	Technopolymer
A	42.0 mm
A1	44,0 mm
В	93.0 mm
F	25.6 mm

Technical data



Commercial data

Customs tariff number	84818099
Country of origin	IT
eCl@ss 5.1.4	27371814
eCl@ss 9.0	27371814
UNSPSC_Code_v190501	39122210
UNSPSC_CodeDesc_v190501	Pressure switch





Syntesi_® pressure switches feature a high degree of miniaturisation and a modern attractive design.

As they are extremely modular, the Syntesi® series can be installed facing up or down.

They come ready assembled with a 2-metre cable or an M8 connector with a 300-mm cable.

The contact is the switching type, which means it can be normally open or normally closed.

It can be regulated via a knurled push-lock handle.

On the front and back there is a port (1/8" for size 1 and 1/4" size 2) that can be used with pressure gauges or as an additional air intake.

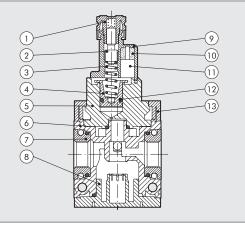


TECHNICAL DATA		SY1 PRESSURE SWITCHES	SY2 PRESSURE SWITCHES				
Threaded port		1/8" 1/4" 3/8"	3/8" 1/2" 3/4" 1"				
Adjustable pressure interval	bar	0.5 to 10	0.5 to 10				
Hysteresis (not adjustable)	bar	From 0.	4 to 0.8 (See diagram)				
Maximum pressure	bar	15	13	1			
	MPa	1.5	1.3				
	psi	217	188				
Min/Max temperature at 10 bar; 1 MPa; 145 psi	°C	From -10 to 50	From -10 to 50				
Maximum current	A	2	2				
Maximum voltage	V	250	250	5			
Outside diameter of cable	mm	4.9	4.9				
Number of wires and cross section		3 x 0.5 mm ² 3 x 0.5 mm ²					
Contacts		Normally-Open (NO) and Normally-Closed (NC)					
Protection		IP65 IP65					
Number of switchings		5 x 10 ⁶	5 x 10 ⁶				
Fluid		Filtered lubricated or unlubricated compressed air. Lubrication, if used, must be continuous					
Mounting position		In any position					
Additional air take-off, for pressure gauges or fittings		1/8", front and rear	1/4", front and rear				
Additional air take-off flow rate at 6.3 bar	Nl/min	500	1500	,			
(0.63 MPa; 91 psi) ∆P 1 bar (0.1 MPa; 14 psi)	scfm	18	53	Ŭ			
Wall fixing screws		No. 2 M4 screws	No. 2 M5 screws				
Weight	g	255 250 241	443 416 412 400				

COMPONENTS

- Technopolymer adjusting "push lock" handle
 OT58 brass adjusting screw
 Steel piston spring
 OT58 brass piston
 Aluminium top plug
 Technopolymer body
 IN/OUT bushing made of OT58 nickel-plated brass or passivated aluminium for 3/4" 1"
 Technopolymer pressure switch body
 Resin finish for IP65
 Electrical contact
 Oring NBR gasket


- O-ring NBR gasket
- 13 Technopolymer flange



Page 3 of 10







C1.42



GENERAL TECHNICAL DATA SUNTESI.

Syntesi® is an important milestone achieved by Metal Work, the result of thirty years' experience producing air-treatment units. It has been studied in minute detail to obtain the best possible performance in a reduced space and with limited weight. The capacity is much higher than that of other units of the same size. This modular unit features a very simple yet effective system that requires no brackets, stay bolts or yoke for assembling the elements. The basic version of Syntesi® incorporates numerous functions that are not provided or are only optional with traditional units. Examples are padlockable knobs, additional pneumatic ports on the front and back, flow options from left to right or vice versa, regulators with compensation system - which are accurate even when the upstream pressure changes, with rapid downstream pressure relief - full indelible marking, automatic condensate levels. The basic materials, technopolymer and nickelplated brass have excellent corrosion resistance. An anti-corrosion version is available with stainless steel components (screws, plates) or Geomet®reated ones (regulator springs).



TECHNICAL DATA			SIZE 1			SIZE 2			
Threaded port		1/8″	1/4″	3/8″	3/8″	1/2″	3/4″	1″	
Max. input pressure	bar		15			. 1	3		
	MPa		1.5				.3		
	psi		217				88		
Flow rate		See catalogue of the various elements							
Min/max temperature at 10 bar; 1 MPa; 145 psi	°C		om -10 to +50			from -10 to +50			
Padlockable knob		The knobs of the regulators, filter regulators and standard sectioning valves can all be padlocked							
Fluid		Compressed air or other inert gases							
Mounting position		See catalogue of the various elements							
Direction of flow		Flow options right to left or vice versa							
Additional air take-off, for pressure gauges or fittings		1/8", front and rear, on all modules			1/4", front and rear, on all modules				
Wall fixing screws		No. 2 M4 screws			No. 2 M5 screws				
Certification for potentially explosive atmosphere		(€) II 3G Ex h IIC T5 Gc -10°C < Ta < 50°C II 3D Ex h IIC T100 °C Dc							
according to Atex 2014/34/EU rule		₩ 3D EX N IIIC T 100 °C Dc							
ANTI-CORROSION VERSION									

Differences compared to the standard version:

- stainless steel screws

- stainless steel plate for R, FR, V3V knobs

- Geomet®-treated regulator spring and filter-regulator

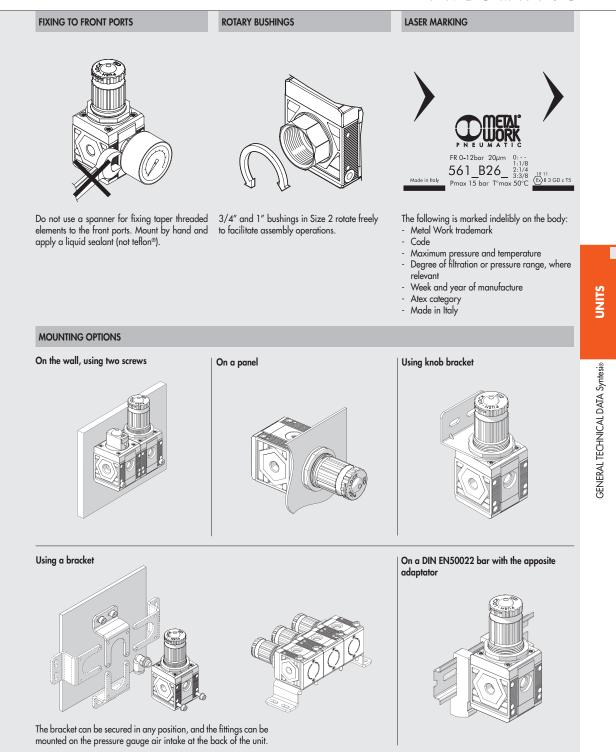
C1

C1.4



C1









C1.6

RIEGLER & Co. KG Schützenstraße 27 72574 Bad Urach Tel. +49 7125 9497-642 technik@riegler.de



C1



The various elements of Syntesis 🙆 can be connected to the air feed and delivery circuit using pneumatic nickel brass or passivated aluminium ports 🕲 and can be fixed together using nipples ©.

- The nipples and ports are easy to remove by unscrewing the two front screws D. This solution has numerous advantages:
- Reduced overall dimensions.
- Free composition of multiple elements, without the need for brackets, stay bolts or yoke.
- The threads for the fittings are metallic, allowing high tightening torques, also for tapered threads.
 Maximum flexibility: a unit can be transformed at any time by adding an element or replacing a port with another one, e.g. 1/4" instead of 1/8".
- The air intake port can be the same or different from the outlet port, as desired. Standard Syntesi⊛ ports are: 1/8", 1/4", 3/8" for size 1; 3/8", 1/2", 3/4", 1" for size 2.

It may be necessary to use a vice to insert the bushes into size 2.

- The nipples have different functions:
- Nipple © joins two elements of the same size together.
- Size adaptor () can be used to connect an element in the Syntesi® 2 series with one in the Syntesi® 1 series.
- The 90° adaptor (E) can be used to connect two 90° angled elements. For example, it can help directing the regulator knob or the control knob of a sectioning valve towards the user.
- The two-way air intake (i) is a simple and cost-effective system which, besides connecting two elements together, has 2 opposing threaded air intakes. - The adaptor for Regtronic (B) can be used to fix the Regtronic 1/4" proportional valve to a Syntesie size 1 element. Additional ports (D). On the front and back of ALL Syntesie elements there is a port (1/8" for size 1, 1/4" for size 2) that can be used for pressure

gauges (D, pressure switches (D) or, given the high flow rate, as additional air take-off (D). These ports are downstream of the element, so, for example, a regulator port can supply air at a set pressure or a filter port can supply filtered air (not valid for activated carbon filter and depurator). Wall fixing. Only two through screws © are needed. No bulky brackets or additional flanges are required. The bracket © can be used to separate

the unit from the fixing wall, e.g. to mount a fitting to the rear port.

Fixing on a DIN EN50022 bar. Can be done using the bracket kit (0). Regulator fixing bracket (a). Regulators and filter-regulators can also be fixed using a steel bracket (a) that embraces the bell.

Padlockable knob ®. The knobs of regulators, filter-regulator and sectioning valves can all be padlocked. The steel plate is included in the supply. You can insert up to two 3 mm diameter padlocks T on size 1 and three padlocks on size 2. As an alternative, the sectioning valve can have a steel plate suitable for a single 6 mm diameter padlock.

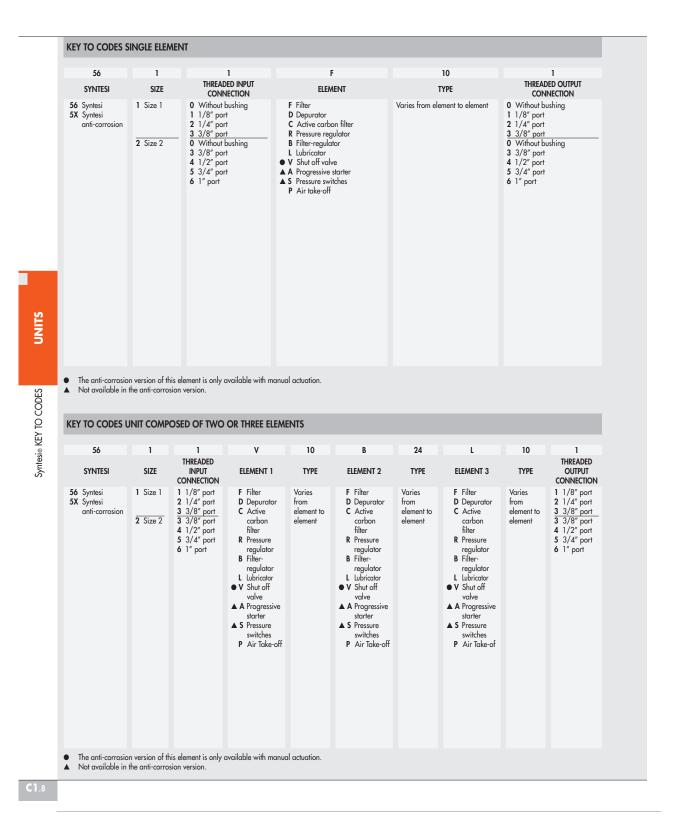
Safety valve (s). The unit can incorporate a series 70 SAFE AIR® safety valve.

Flowmeter series FLUX 1-2 (). The unit can incorporate a series FLUX 1 or FLUX 2 flow meter.

UNITS



C1 SUNTESI. KEY TO CODES





Accessories

Art. No.	Туре No.
145658	9200716X
145660	9200718X
145559	9200703
	145658 145660

Spareparts

	Art. No.	Type No.	
Threaded port bushing, size 1, G 3/8	144690	9210003	