

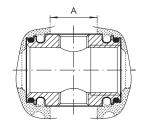
Air take-off

»SYNTESI« series



Art. No. 144892 Type No. 5620P100





Exemplary illustration

Air take-off for mounting between two »SYNTESI« modules.

The 2-way version, made of nickel-plated brass, has two threaded ports, one facing upwards and one downwards. In the 4-way version, made of technopolymer, there is a threaded connection on each side. Thus, a total of four air outlets are available.

Technical data

Series	Syntesi
Size	2
Max. input pressure	13 bar
Temperature range	-10 to 50 °C
Input	Syntesi nipple
Output	G 1/2
Outlet	2 x G 3/8
Flow rate measurement	$P_2 = 6.3$ bar and pressure drop $\Delta_p = 1$ bar
Flow rate	7000 l/min
Medium	Compressed air or other neutral gases
Housing	Nickel-plated brass
A	27.0 mm

Commercial data

84818099
ІТ
27294206
27294206
27131602
Air manifolds
_



C1

SUNTESI: AIR TAKE-OFF



The air take-off is a connecting element that is mounted between two Syntesi® modules. The 2-way version, made of metal and having restrained dimensions, has a threaded port upwards and one downwards. The 4-way version, in technopolymer, has a threaded port on each side. This gives or four additional air outlets for use as required. All Syntesi® modules come with two threaded ports, one on the front and one on the back, for use as air take-off.

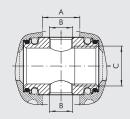




TECHNICAL DATA	Δ	AIR TAKE-OF	FF, SY1	AIR TAKE-OFF, SY2		
Version	PA 2-v	vay	PA 4-way	PA 2-way	PA 4-way	
Flow rate of the air take-off at 6.3 bar (0.63 MPa; 91 psi) ΔP 1 bar (0.1 MPa; 14 psi) NI/m	in 155	0	500 - 2000	7000	1500 - 4500	
sc	m 55		18 - 71	248	53 - 160	
Maximum pressure	ar	15		1	3	
M	Pa	1.5 217		1.3		
	osi			188		
Min/Max temperature at 10 bar; 1 MPa; 145 psi	C	From -10 to	50	From -	10 to 50	
Weight	g 62		100	75	306	
Fluid			Compressed air o	r other inert gases		

Syntesi® AIR TAKE-OFF

DIMENSIONS AND ORDERING CODES OF THE 2-WAY VERSION



Code	Description	Α	В	С	
5610P100	PA SY1	15.5	1/8"	3/8"	
5620P100	PA SY2	27	3/8"	1/2"	

C1.43

			CH2	19	-
			D	51.5	70.5
	(•′) 		D1	3	-
<u>ا</u> ا ا	Ψ		E	33.5	47.5
			F	32.2	42.7
			G	Hole for M4 screws	Hole for M5 screws
	G Y		l	1/8″	1/4"
CH			11	1/4"	3/8″
_CH	E		L	16	22.5
			Q (no. 2 add. air takes-off)	1/8″	1/4"
KEY TO CODE FOR 4-W	/AY VERSION				
56	1	1	P	20	1
SYNTESI	SIZE	THREADED INPUT CONNECTION	ELEMENT	TYPE	THREADED OUTPUT CONNECTION

56	1	1	P	20	1
SYNTESI	SIZE	THREADED INPUT CONNECTION	ELEMENT	TYPE	THREADED OUTPUT CONNECTION
56 Syntesi 5X Syntesi anti-corrosion	1 Size 1 2 Size 2	0 Without bushing 1 1/8" port 2 1/4" port 3 3/8" port 0 Without bushing 3 3/8" port 4 1/2" port 5 3/4" port 6 1" port	P Air take-off	20 4-way	0 Without bushing 1 1/8" port 2 1/4" port 3 3/8" port 0 Without bushing 3 3/8" port 4 1/2" port 5 3/4" port 6 1" port

N.B. Besides the below mentioned codes, you can order elements composed at your will according to the key to codes.

Code	Description	Code	Description		
AIR INTAKE,	2-way version	AIR INTAKE,	AIR INTAKE, 4-way version		
5610P100	PA SY1	5610P200	PA 4-way SY1 without bushing	Anti-corrosion	version
5620P100	PA SY2	5611P201	PA 4-way SY1 1/8	5X	
		5612P202	PA 4-way SY1 1/4	Example	
		5613P203	PA 4-way SY1 3/8	5X11P201	PA 4-way SY1 1/8 anti-corrosion
		5620P200	PA 4-way SY2 without bushing		
		5623P203	PA 4-way SY2 3/8		
		5624P204	PA 4-way SY2 1/2		
		5625P205	PA 4-way SY2 3/4		
		5626P206	PA 4-way SY2 1		



CI

GENERAL TECHNICAL DATA SUNTESI.

Syntesie is an important milestone achieved by Metal Work, the result of thirty years' experience producing air-treatment units. It has been studied in minute detail to obtain the best possible performance in a reduced space and with limited weight. The capacity is much higher than that of other units of the same size.

This modular unit features a very simple yet effective system that requires no brackets, stay bolts or yoke for assembling the elements. The basic version of Syntesi® incorporates numerous functions that are not provided or are only optional with traditional units. Examples are padlockable knobs, additional pneumatic ports on the front and back, flow options from left to right or vice versa, regulators with compensation system - which are accurate even when the upstream pressure changes, with rapid downstream pressure relief - full indelible marking, automatic condensate drain even in size 1, and 360° visual inspection of oil and condensate levels. The basic materials, technopolymer and nickel-plated brass have excellent corrosion resistance. An anti-corrosion version

is available with stainless steel components (screws, plates) or Geomet®-



NITS

GENERAL TECHNICAL DATA Syntesi®

TECHNICAL DATA			SIZE 1		SIZE 2				
Threaded port		1/8″	1/4"	3/8"	3/8"	1/2″	3/4"	1"	
Max. input pressure	bar		15			1	3	,	
	MPa		1.5			1	.3		
	psi		217			1	88		
Flow rate	.	See catalogue of the various elements							
Min/max temperature at 10 bar; 1 MPa; 145 psi	°C	from -10 to +50 from -10 to +50							
Padlockable knob		Tİ	ne knobs of the re	gulators, filter regul			can all be padlo	cked	
Fluid		Compressed air or other inert gases							
Mounting position		See catalogue of the various elements							
Direction of flow		Flow options right to left or vice versa							
Additional air take-off, for pressure gauges or fittings		1/8", front and rear, on all modules			1/4", front and rear, on all modules				
Wall fixing screws			No. 2 M4 screw		No. 2 M5 screws				
Certification for potentially explosive atmosphere		(F ₂) 3G Ex h C T5 Gc -10°C < Ta < 50°C							
according to Atex 2014/34/EU rule		(EX) II 3D Ex h IIIC T100 °C Dc							

ANTI-CORROSION VERSION

reated ones (regulator springs).

Differences compared to the standard version:

- stainless steel screws
- stainless steel plate for R, FR, V3V knobs
- Geomet®-treated regulator spring and filter-regulator

C1.4

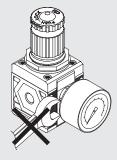
RIEGLER

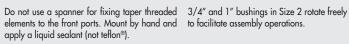


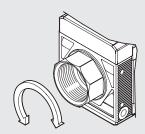
FIXING TO FRONT PORTS

ROTARY BUSHINGS

LASER MARKING







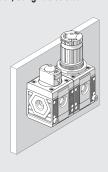


The following is marked indelibly on the body:
- Metal Work trademark

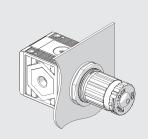
- Code
- Maximum pressure and temperature Degree of filtration or pressure range, where relevant
- Week and year of manufacture
- Atex categoryMade in Italy

MOUNTING OPTIONS

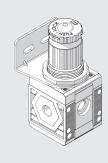
On the wall, using two screws



On a panel



Using knob bracket

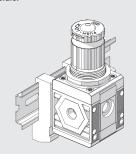



Using a bracket



The bracket can be secured in any position, and the fittings can be mounted on the pressure gauge air intake at the back of the unit.

On a DIN EN50022 bar with the apposite adaptator





C1 A





The various elements of Syntesie (a) can be connected to the air feed and delivery circuit using pneumatic nickel brass or passivated aluminium ports (B) and can be fixed together using nipples ©.

The nipples and ports are easy to remove by unscrewing the two front screws [®]. This solution has numerous advantages:

- Reduced overall dimensions.
- Free composition of multiple elements, without the need for brackets, stay bolts or yoke.
- The threads for the fittings are metallic, allowing high tightening torques, also for tapered threads.

 Maximum flexibility: a unit can be transformed at any time by adding an element or replacing a port with another one, e.g. 1/4" instead of 1/8".

- The air intake port can be the same or different from the outlet port, as desired. Standard Syntesi⊕ ports are: 1/8", 1/4", 3/8" for size 1; 3/8", 1/2", 3/4", 1" for size 2.

It may be necessary to use a vice to insert the bushes into size 2.

The nipples have different functions:

- Nipple © joins two elements of the same size together.
- Size adaptor © can be used to connect an element in the Syntesi® 2 series with one in the Syntesi® 1 series.
- The 90° adaptor (E) can be used to connect two 90° angled elements. For example, it can help directing the regulator knob or the control knob of a sectioning valve towards the user.
- The two-way air intake @ is a simple and cost-effective system which, besides connecting two elements together, has 2 opposing threaded air intakes.

- The adaptor for Regtronic ® can be used to fix the Regtronic 1/4" proportional valve to a Syntesi® size 1 element.

Additional ports ©. On the front and back of ALL Syntesi® elements there is a port (1/8" for size 1, 1/4" for size 2) that can be used for pressure gauges ©, pressure switches @ or, given the high flow rate, as additional air take-off @. These ports are downstream of the element, so, for example, a regulator port can supply air at a set pressure or a filter port can supply filtered air (not valid for activated carbon filter and depurator).

Wall fixing. Only two through screws @ are needed. No bulky brackets or additional flanges are required. The bracket @ can be used to separate

the unit from the fixing wall, e.g. to mount a fitting to the rear port.

Fixing on a DIN EN50022 bar. Can be done using the bracket kit ①.

Regulator fixing bracket ②. Regulators and filter-regulators can also be fixed using a steel bracket ③ that embraces the bell.

Padlockable knob ®. The knobs of regulators, filter-regulator and sectioning valves can all be padlocked. The steel plate is included in the supply. You can insert up to two 3 mm diameter padlocks ® on size 1 and three padlocks on size 2. As an alternative, the sectioning valve can have a steel plate suitable for a single 6 mm diameter padlock.

Safety valve (S). The unit can incorporate a series 70 SAFE AIR® safety valve.

Flowmeter series FLUX 1-2 (1). The unit can incorporate a series FLUX 1 or FLUX 2 flow meter.



UNITS

Syntesi® KEY TO CODES

SUNTESI: KEY TO CODES

		_			
KEY TO CODES S	SINGLE ELEMEN	NT .			
56	1	1	F	10	1
SYNTESI	SIZE	THREADED INPUT CONNECTION	ELEMENT	TYPE	THREADED OUTPUT CONNECTION
56 Syntesi 5X Syntesi anti-corrosion	1 Size 1 2 Size 2	0 Without bushing 1 1/8" port 2 1/4" port 3 3/8" port 0 Without bushing 3 3/8" port 4 1/2" port 5 3/4" port 6 1" port	F Filter D Depurator C Active carbon filter R Pressure regulator B Filter-regulator L Lubricator ● V Shut off valve A Progressive starter A S Pressure switches P Air take-off	Varies from element to element	0 Without bushing 1 1/8" port 2 1/4" port 3 3/8" port 0 Without bushing 3 3/8" port 4 1/2" port 5 3/4" port 6 1" port

- The anti-corrosion version of this element is only available with manual actuation.
 Not available in the anti-corrosion version.

56	1	1	V	10	В	24	L	10	1
SYNTESI	SIZE	THREADED INPUT CONNECTION	ELEMENT 1	TYPE	ELEMENT 2	TYPE	ELEMENT 3	ТҮРЕ	THREADED OUTPUT CONNECTION
56 Syntesi 5X Syntesi anti-corrosion	1 Size 1 2 Size 2	1 1/8" port 2 1/4" port 3 3/8" port 3 3/8" port 4 1/2" port 5 3/4" port 6 1" port	F Filter D Depurator C Active carbon filter R Pressure regulator B Filter regulator L Lubricator ● V Shut off valve A Progressive starter A S Pressure switches P Air Take-off	Varies from element to element	F Filter D Depurator C Active carbon filter R Pressure regulator B Filter- regulator L Ubricator ● V Shut off valve ▲ A Progressive starter A S Pressure switches P Air Take-off	Varies from element to element	F Filter D Depurator C Active carbon filter R Pressure regulator B Filter- regulator L Ubricator ● V Shut off valve ▲ A Progressive starter ▲ S Pressure switches P Air Take-of	Varies from element to element	1 1/8" port 2 1/4" port 3 3/8" port 4 1/2" port 5 3/4" port 6 1" port

- The anti-corrosion version of this element is only available with manual actuation.
 Not available in the anti-corrosion version.