

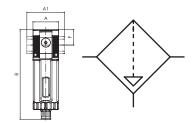
Active charcoal filter

»SYNTESI« series



Art. No. 144663 Type No. 5611C101





Exemplary illustration

Activated carbon filters absorb dirt particles (oils, solvents and hydrocarbons) from the compressed air. Cartridge life and efficiency can be increased by using pre-filtered (5 μ m) and purified (0.01 μ m) air. The cartridge must be replaced at set intervals as there is no difference in load loss between an efficient cartridge and a saturated one.

N.B.: to ensure the performance and duration stated on the data sheet, the load loss (ΔP) must not exceed 75 mbar.

On the front and back there is a port (G 1/8 for size 1 and G 1/4 for size 2) that can be used with pressure gauges, pressure switches or as an additional air outlet. The air taken from here is not filtered by the activated-carbon cartridge.

Technical data

Series	Syntesi
Size	1
Max. input pressure	15 bar
Temperature range	-10 to 50 °C
Input	G 1/8
Output	G 1/8
Front and back port thread	G 1/8
Recommended flow rate at 6.3 bar	350 NI/min
Residual oil content	0,003 mg/m³
Condensate drain	RMSA semi-automatic
Output air purity class according to 198573-1	SO 1.7.1
Medium	Compressed air or other neutral gases
Housing	Technopolymer
Sealant	NBR
Bowl	Technopolymer
A	42.0 mm
A1	- mm
В	148.0 mm
F	25.8 mm



Commercial data

Customs tariff number	84213925
Country of origin	IT
eCl@ss 5.1.4	27293004
eCl@ss 9.0	27293004
UNSPSC_Code_v190501	40161505
UNSPSC_CodeDesc_v190501	Air filters

RIEGLER

SUNTESI. ACTIVE CARBON FILTER



Activated-carbon filtering systems achieve the highest standard of purification possible in industrial applications. They eliminate all traces of oils, solvents and hydrocarbons, and remove unpleasant odours. The operating principle uses activated carbon, which absorbs most of the polluting particles in the air thanks to minute holes in the granules of carbon.

On the front and back there is a port (1/8" for size 1 and 1/4" for size 2) that can be used with pressure gauges, pressure switches or as an additional air intake. The air taken from here is not filtered by the activated-carbon cartridge.

Cartridge life and efficiency can be increased by using pre-filtered (5µm) and purified (0.01 µm) air.

The cartridge must be replaced at set intervals as there is no difference in load loss between an efficient cartridge and a saturated one.

N.B.: to ensure the performance and duration stated on the data sheet, the load loss (ΔP) must not exceed 75 mbar.

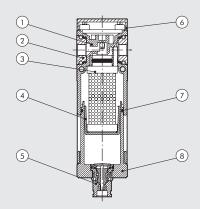


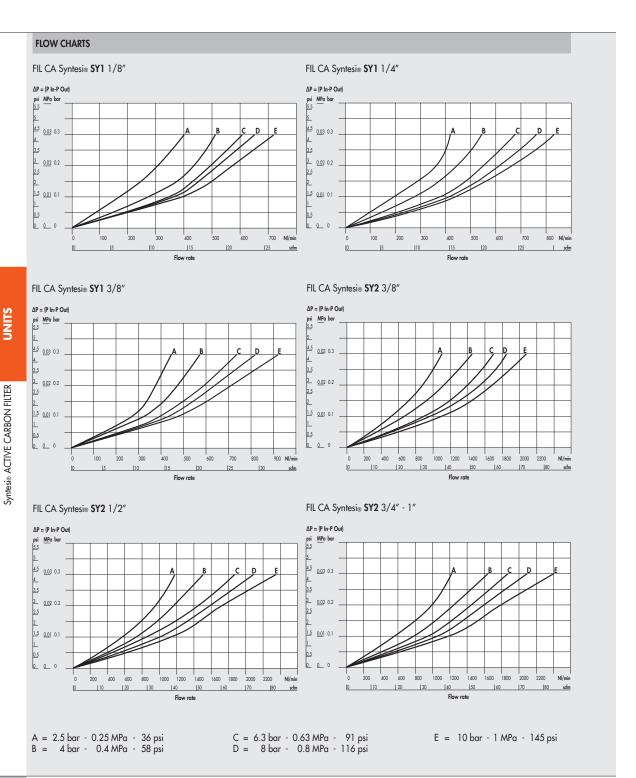
TECHNICAL DATA			FIL CA SY1			FIL CA	A SY2	
Threaded port		1/8″	1/4"	3/8"	3/8"	1/2"	3/4"	1"
Residual oil at 20°C *	mg/m³			0.003 - output a	ir purity class IS	O8573-1: 1.7.1		
Duration of cartridge *	hours		4000	·	, ,	40	00	
Max. inlet pressure	bar		15			1	3	
	MPa		1.5			1.	.3	
	psi		217			18	38	
Suggested flow rate at 6.3 bar (0.63 MPa; 91 psi)	NI/min		350			80	00	
	scfm		12			2	8	
		1	N.B.: flow rates	higher than the re	ecommended va	ue reduces puri	fication efficien	су
Min/max temperature at 10 bar; 1 MPa; 145 psi	°C		From -10 to +5	50		From -1	0 to +50	
Weight	g	195	190	181	483	456	452	440
Condensate drain		RMS	A: drain with m	anual condensate			arge at zero pr	essure
Fluid				0.01 µm	filtred and depu	rated air		
Mounting position			In any position	1		In any p	position	
Additional air take-off port (unfiltered air from cartridge CA)		1/	8", front and re	ear		1/4", fror	nt and rear	
Additional air take-off flow rate at 6.3 bar	NI/min		500			15	00	
(0.63 MPa; 91 psi) ΔP 1 bar (0.1 MPa; 14 psi)	scfm		18		53			
Wall fixing screws			No. 2 M4 screv			No. 2 M		
Notes on use			Upstream it's	s necessary to mo	ount a coalescen	e filter depurato	or of 0.01 µm.	
* if the load loss of 75 mbar is not exceeded								

COMPONENTS

- Technopolymer depurator body
 IN/OUT bushing made of OT58 nickel-plated brass or passivated aluminium for 3/4" 1"
- or passivated autiminitial 374
 Active carbon cartridge
 Technopolymer cartridge support
 Drain (RMSA)
 Technopolymer plate

- or passivarea aluminium to
 3 Active carbon cartridge
 4 Technopolymer cartridge si
 5 Drain (RMSA)
 6 Technopolymer plate
 7 NBR o-ring gasket
 8 Clear technopolymer bowl

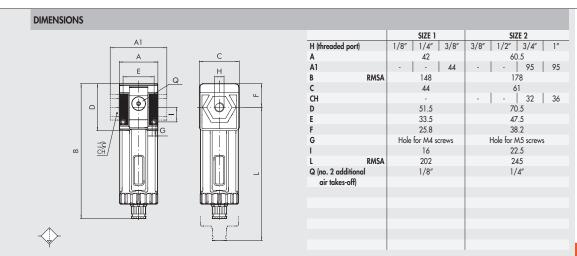




C1.16







KEY TO CODES

KLI IO CODES							
56	1	1	С	10	1	RMSA:	Drain with manual condensate
SYNTESI	SIZE	THREADED INPUT CONNECTION	ELEMENT	TYPE	THREADED OUTPUT CONNECTION		discharge and automatic discharge at zero pressure.
56 Syntesi 5X Syntesi anti-corrosion	1 Size 1 2 Size 2	0 Without bushing 1 1/8" port 2 1/4" port 3 3/8" port 0 Without bushing 3 3/8" port 4 1/2" port 5 3/4" port 6 1" port	C Active carbon filter	10 RMSA	0 Without bushing 1 1/8" port 2 1/4" port 3 3/8" port 0 Without bushing 3 3/8" port 4 1/2" port 5 3/4" port 6 1" port		

PURCHASE ORDER CODES HAVING A MORE EREQUENT USE

Code	he below mentioned codes, you can order Description	Code	Description	NOTE	
	ONI ATTIVI Syntesi⊚ SY1		ONI ATTIVI Syntesi _® SY2	Anti-corrosion	version
5610C100	AC SY1 RMSA without bushings	5620C100	AC SY2 RMSA without bushings	5X	
611C101	AC SY1 1/8 RMSA	5623C103	AC SY2 3/8 RMSA	Example	
612C102	AC SY1 1/4 RMSA	5624C104	AC SY2 1/2 RMSA	5X11C101	AC SY1 1/8 RMSA anti-corrosion
613C103	AC SY1 3/8 RMSA	5625C105	AC SY2 3/4 RMSA		
		5626C106	AC SY2 1 RMSA		

C1.17



CI

GENERAL TECHNICAL DATA SUNTESI.

Syntesie is an important milestone achieved by Metal Work, the result of thirty years' experience producing air-treatment units. It has been studied in minute detail to obtain the best possible performance in a reduced space and with limited weight. The capacity is much higher than that of other units of the same size.

This modular unit features a very simple yet effective system that requires no brackets, stay bolts or yoke for assembling the elements. The basic version of Syntesi® incorporates numerous functions that are not provided or are only optional with traditional units. Examples are padlockable knobs, additional pneumatic ports on the front and back, flow options from left to right or vice versa, regulators with compensation system - which are accurate even when the upstream pressure changes, with rapid downstream pressure relief - full indelible marking, automatic condensate drain even in size 1, and 360° visual inspection of oil and condensate levels. The basic materials, technopolymer and nickel-plated brass have excellent corrosion resistance. An anti-corrosion version is available with stainless steel components (screws, plates) or Geomet®-reated ones (regulator springs).



Ľ	D
Ŀ	Ε
7	₹
4	₹
	9

GENERAL TECHNICAL DATA Syntesi®

TECHNICAL DATA			SIZE	1					SIZE 2	2		
Threaded port		1/8″	1/4"		3/8"	3/8"		1/2"	Т	3/4"		1″
Max. input pressure	bar		15						13			
	MPa		1.5						1.3			
	psi		217						188			
Flow rate					See catal	ogue of the vari	ous ele					
Min/max temperature at 10 bar; 1 MPa; 145 psi	°C		from -10 to			l			n -10 to			
Padlockable knob		T	he knobs of t	he regulo		ators and stando			ves can	all be po	idlocked	
Fluid						ssed air or other						
Mounting position						ogue of the vari						
Direction of flow						ons right to left						
Additional air take-off, for pressure gauges or fittings		1/8", tr	ont and rear,		odules		1/4	4", front ar			odules	
Wall fixing screws			No. 2 M4 s	crews			_		2 M5 s	crews		
Certification for potentially explosive atmosphere				₹	II 3G Ex h	iIC T5 Gc -10°C IIC T100 °C Dc	< Ta <	< 50°C				
according to Atex 2014/34/EU rule				6	△/ 3D Ex h	IIC 1100 °C Dc						

ANTI-CORROSION VERSION

Differences compared to the standard version:

- stainless steel screws
- stainless steel plate for R, FR, V3V knobs
- Geomet®-treated regulator spring and filter-regulator

C1.4

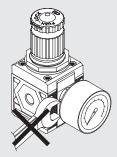
GENERAL TECHNICAL DATA Syntesi®



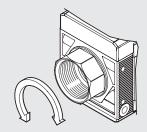


ROTARY BUSHINGS

LASER MARKING







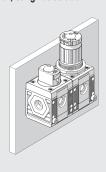


The following is marked indelibly on the body:
- Metal Work trademark

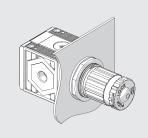
- Code
- Maximum pressure and temperature Degree of filtration or pressure range, where relevant
- Week and year of manufacture
- Atex categoryMade in Italy

MOUNTING OPTIONS

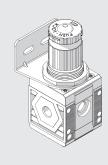
On the wall, using two screws



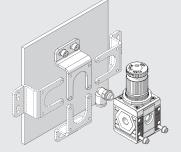
On a panel



Using knob bracket





Using a bracket



The bracket can be secured in any position, and the fittings can be mounted on the pressure gauge air intake at the back of the unit.

On a DIN EN50022 bar with the apposite adaptator





C1 A





The various elements of Syntesie (a) can be connected to the air feed and delivery circuit using pneumatic nickel brass or passivated aluminium ports (B) and can be fixed together using nipples ©.

The nipples and ports are easy to remove by unscrewing the two front screws [®]. This solution has numerous advantages:

- Reduced overall dimensions.
- Free composition of multiple elements, without the need for brackets, stay bolts or yoke.
- The threads for the fittings are metallic, allowing high tightening torques, also for tapered threads.

 Maximum flexibility: a unit can be transformed at any time by adding an element or replacing a port with another one, e.g. 1/4" instead of 1/8".

- The air intake port can be the same or different from the outlet port, as desired. Standard Syntesi⊕ ports are: 1/8", 1/4", 3/8" for size 1; 3/8", 1/2", 3/4", 1" for size 2.

It may be necessary to use a vice to insert the bushes into size 2.

The nipples have different functions:

- Nipple © joins two elements of the same size together.
- Size adaptor © can be used to connect an element in the Syntesi® 2 series with one in the Syntesi® 1 series.
- The 90° adaptor (E) can be used to connect two 90° angled elements. For example, it can help directing the regulator knob or the control knob of a sectioning valve towards the user.
- The two-way air intake @ is a simple and cost-effective system which, besides connecting two elements together, has 2 opposing threaded air intakes.

- The adaptor for Regtronic ® can be used to fix the Regtronic 1/4" proportional valve to a Syntesi® size 1 element.

Additional ports ©. On the front and back of ALL Syntesi® elements there is a port (1/8" for size 1, 1/4" for size 2) that can be used for pressure gauges ©, pressure switches @ or, given the high flow rate, as additional air take-off @. These ports are downstream of the element, so, for example, a regulator port can supply air at a set pressure or a filter port can supply filtered air (not valid for activated carbon filter and depurator).

Wall fixing. Only two through screws @ are needed. No bulky brackets or additional flanges are required. The bracket @ can be used to separate

the unit from the fixing wall, e.g. to mount a fitting to the rear port.

Fixing on a DIN EN50022 bar. Can be done using the bracket kit ①.

Regulator fixing bracket ②. Regulators and filter-regulators can also be fixed using a steel bracket ③ that embraces the bell.

Padlockable knob ®. The knobs of regulators, filter-regulator and sectioning valves can all be padlocked. The steel plate is included in the supply. You can insert up to two 3 mm diameter padlocks ® on size 1 and three padlocks on size 2. As an alternative, the sectioning valve can have a steel plate suitable for a single 6 mm diameter padlock.

Safety valve (S). The unit can incorporate a series 70 SAFE AIR® safety valve.

Flowmeter series FLUX 1-2 (1). The unit can incorporate a series FLUX 1 or FLUX 2 flow meter.

Page 9 of 11



UNITS

Syntesi® KEY TO CODES

SUNTESI: KEY TO CODES

KEY TO CODES S	SINGLE ELEMEN	NT			
56	1	1	F	10	1
SYNTESI	SIZE	THREADED INPUT CONNECTION	ELEMENT	TYPE	THREADED OUTPUT CONNECTION
56 Syntesi 5X Syntesi anti-corrosion	1 Size 1 2 Size 2	O Without bushing 1 1/8" port 2 1/4" port 3 3/8" port O Without bushing 3 3/8" port 4 1/2" port 5 3/4" port 6 1" port	F Filter D Depurator C Active corbon filter R Pressure regulator B Filter-regulator L Lubricator ● V Shut off valve A A Progressive starter A S Pressure switches P Air take-off	Varies from element to element	O Without bushing 1 1/8" port 2 1/4" port 3 3/8" port O Without bushing 3 3/8" port 4 1/2" port 5 3/4" port 6 1" port

- The anti-corrosion version of this element is only available with manual actuation.
 Not available in the anti-corrosion version.

KEY TO CODES UNIT CO	MPOSED OF TWO	OR THREE ELEME	ENTS					
56 1	1	٧	10	В	24	L	10	1
SYNTESI SIZE	THREADED INPUT CONNECTION	ELEMENT 1	TYPE	ELEMENT 2	TYPE	ELEMENT 3	TYPE	THREADED OUTPUT CONNECTION
56 Syntesi Syntesi onti-corrosion 2 Size	2 1/4" port 3 3/8" port	F Filter D Depurator C Active carbon filter R Pressure regulator B Filter regulator L lubricator ● V Shut off valve A Progressive starter A S Pressure switches P Air Take-off	Varies from element to element	F Filter D Depurator C Active carbon filter R Pressure regulator B Filter regulator L lubricator ● V Shut off valve A Progressive starter A S Pressure switches P Air Take-off	Varies from element to element	F Filter D Depurator C Active carbon filter R Pressure regulator B Filter- regulator L lubricator ● V Shut off valve A A Progressive starter A S Pressure switches P Air Take-of	Varies from element to element	1 1/8" port 2 1/4" port 3 3/8" port 3 3/8" port 4 1/2" port 5 3/4" port 6 1" port

- The anti-corrosion version of this element is only available with manual actuation.
 Not available in the anti-corrosion version.



Accessories

	Art. No.	Type No.	
Mounting bracket, size 1, standard and anti-corr.	145658	9200716X	
Adapter for DIN rail, size 1 and size 2	145660	9200718X	
Connecting nipple kit, size 1	144695	9210000	
Connecting element 90°,, size 1	145502	9210009	
Size adapter, size 1 - size 2, incl. 4 screws	145504	9210006	
Assembly key for bowl size 1, »bit«	145505	9170601	
Fastening screw, size 1	145507	9210030	

Spareparts

	Art. No.	Type No.	
Bowl, size 1, RMSA semi-automated	145611	9210100	
Filter element, size 1, 0,003 µm	145627	9210161	
Threaded port bushing, size 1, G 1/8	144688	9210001	